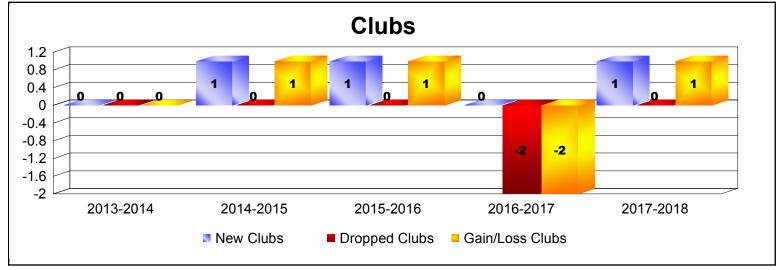
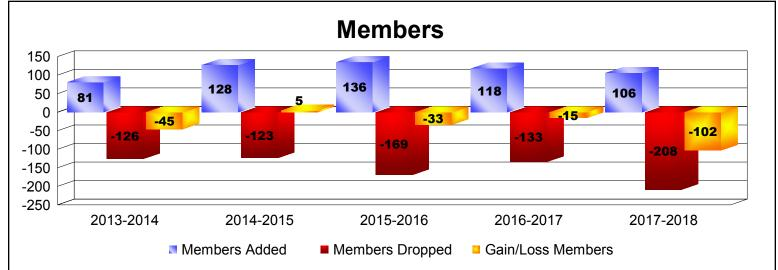
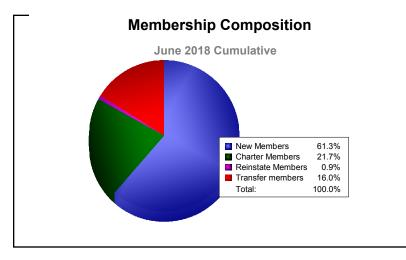
District 107 D

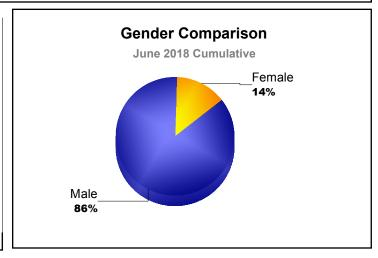
As of June 2018 Cumulative

Year	New Clubs	Dropped Clubs	Gain/ Loss Clubs	New Members	Charter Members	Reinstate Members	Transfer Members	Total Member Added	Total Members Dropped	Gain/ Loss Members
2013-2014	0	0	0	75	0	3	3	81	-126	-45
2014-2015	1	0	1	104	22	0	2	128	-123	5
2015-2016	1	0	1	83	33	3	17	136	-169	-33
2016-2017	0	-2	-2	111	0	0	7	118	-133	-15
2017-2018	1	0	1	65	23	1	17	106	-208	-102
Average	1	0	0	88	16	1	9	114	-152	-38









MBR0065 Page 1 of 1 8/27/2018 9:22:19AM